Universal Funding Proposal

Business Planning / Forecasting Model Forecast Report

Version 1.0 - 11 of 11 (B)



Copyright Notice

© 2020, VFD Pro Ltd. All rights reserved.

No part of this publication may be reproduced, stored in a retrieval system, or transmitted in any form by means electronic, mechanical, photocopying, recording or otherwise, without the prior permission of the copyright



Page: 1 of 23

Table of Contents

	Table	of Contents	2
Tŀ	ne Uni	versal Forecast and Funding Proposal Model - Purpose	3
1.	For	ecast Report - (Step 11)	5
	1.1.	Forecast Report - Title Page - Entering the Company Logo	6
	1.2.	Forecast Report – Profit Forecast Five Year Summary	7
	1.3.	Forecast Report – Profit Forecast Summary Graphics	8
	1.4.	Forecast Report – Sales Forecast	9
	1.5.	Forecast Report – Margin Forecast	10
	1.6.	Forecast Report – Overheads Forecast	11
	1.7.	Forecast Report - Profit Forecast	12
	1.8.	Forecast Report - Detailed P&L	13
2.	Ger	nerate the Forecast Report (Step 11)	14
	2.1.	Forecast Report - Title Page	14
	2.2.	Forecast Report - Profit Forecast - 5 Year Summary	15
	2.3.	Forecast Report - Profit Forecast - (Next 12 Months)	16
	2.4.	Forecast Report - Sales Forecast	16
	2.5.	Forecast Report PDF - Margin Forecast	17
	2.6.	Forecast Report PDF - Overheads Forecast	18
	2.7.	Forecast Report PDF - Profit Forecast	19
	2.8.	Forecast Report PDF - Detailed P&L	20
	2.9.	Forecast Report PDF - Detailed P&L	21
3.	List	of Figures	23

The Universal Forecast and Funding Proposal Model - Purpose

Use the Universal Forecast and Funding Proposal Model to support your business planning and create the following:

- Your 5-year Business Plan and Forecast
 - ✓ Years 1 and 2 detailed by month
 - √ Years 3 to 5 detailed per year
- Understand and Plan for Your Future
- Model the Impact of Funding on Your Business
- Apply for Loan or Equity Funding

You can use the Universal Forecasting and Funding Proposal Model regardless of the accounting system you use, to build a 5-year Business Plan / Forecast for your business.

Use your plan to understand, plan and budget for the future to help you and your team maintain a clear picture of exactly where you are on your journey.

If your business needs to raise finance, your Business Plan can quickly and easily be used to generate a robust Funding Proposal that provides everything lenders or investors need to approve funding.

"A good plan today is better than a perfect plan tomorrow"

George S Patton

1. Forecast Report - (Step 11)

The final tab in the Universal Forecast and Funding Proposal Model is the Forecast Report on Tab 11, as its name implies, it is used to generate a Forecast Report with a summary of the key financial figures for the next 5 years.

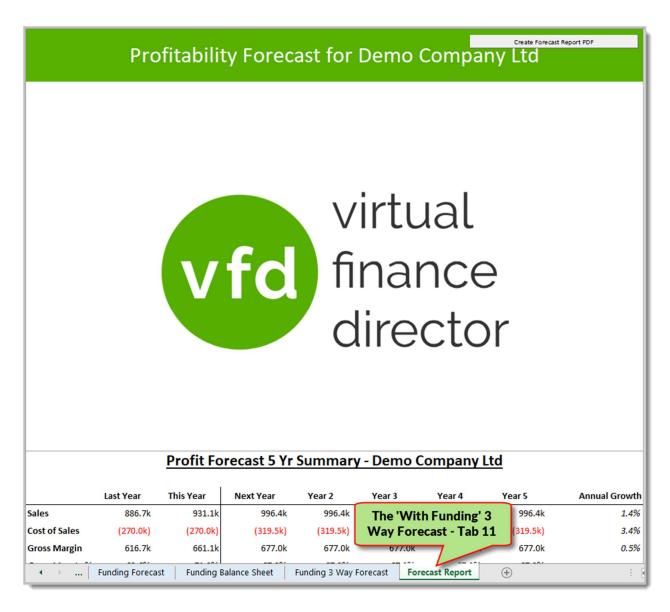


Figure 1 - Step 11: Forecast Report

The Forecast Report includes the following sections:

- 1. A Title Page
- 2. Profit Forecast 5 Year Summary

Page: 5 of 23

- 3. Profit Forecast This year, last year, next year
- 4. Sales Forecast
- 5. Margin Forecast
- 6. Overheads Forecast
- 7. Profit Forecast
- 8. Detailed P&L (Sales and Gross Margin breakdown by month)
- 9. Detailed P&L, (Overheads and Net Profit breakdown by month

Completing this section of the Universal Forecast and Funding Proposal Model simply requires you to enter some narrative text to summarise the key assumptions that have been entered into the model and as such form the basis of your forecast.

1.1. Forecast Report - Title Page - Entering the Company Logo

To change the logo right click the default image, then select the 'Change Picture' options, then select 'From a <u>File</u>', find the required logo and click to change the logo used on the cover page of the Forecast Report.



Figure 2 - Step 11: Changing the Logon on the Forecast Report PDF

Note. The default size for the logo is $1,200 \times 1,200$ pixels. The image you chose to insert should be sized before adding it to the report to avoid it being distorted, too small, too large or becoming distorted.

1.2. Forecast Report - Profit Forecast Five Year Summary

The 5 Year Profit and Loss Forecast: This provides a quick overview of the key elements of your Profit and Loss account for the last two years and your 5-year forecast showing the annual growth percentage anticipated.

The summary graphics: This help visualise your forecast trend for Sales, Margin, Overheads and Net Profit.

The Profit Sensitivity Analysis: This provides a quick and easy to interpret overview of the impact of variation in the margin rate achieved and your rate of sales growth.

Earnings Before Interest, Taxation, Depreciation and Amortisation – EBITDA: Businesses are generally valued in part based on their EBITDA so your forecast net profit in year five is highlighted and the corresponding Interest, Tax, Depreciation and Amortisation deducted to show the resulting EBITDA figure.

Movement in EBITDA and Impact on your Business Valuation: Valuing companies is complex, however the movement in EBITDA in the period is typically used as the basis for a 'rule of thumb multiplier' used to give an estimate of the change in your business' valuation over the next five years.

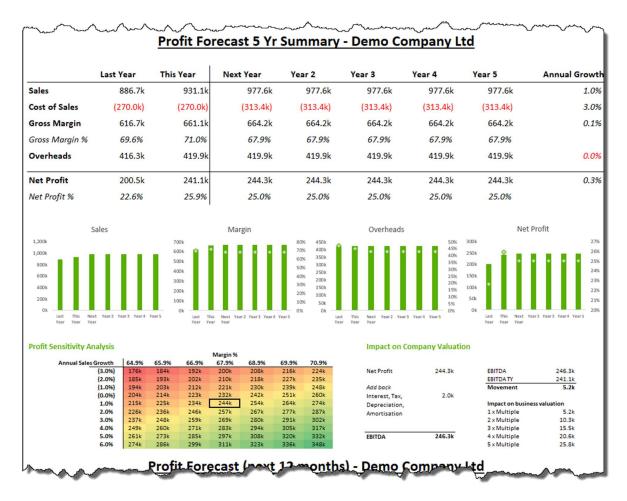


Figure 3 - Step 11: Forecast Report - Profit and Loss Forecast

1.3. Forecast Report - Profit Forecast Summary Graphics

Immediately below the Profit and Loss forecast the report then provides an overview of the last two years and the next years forecast profit and loss showing the percentage variance for each of the key profit and loss headings; Sales, Cost of Sales, Gross Margin £, Gross Margin %, Overheads, Net Profit £ and Net Profit %.

Executive Summary: The space for you to enter your Executive summary should be used to briefly summarise the key assumptions that make up your forecast.

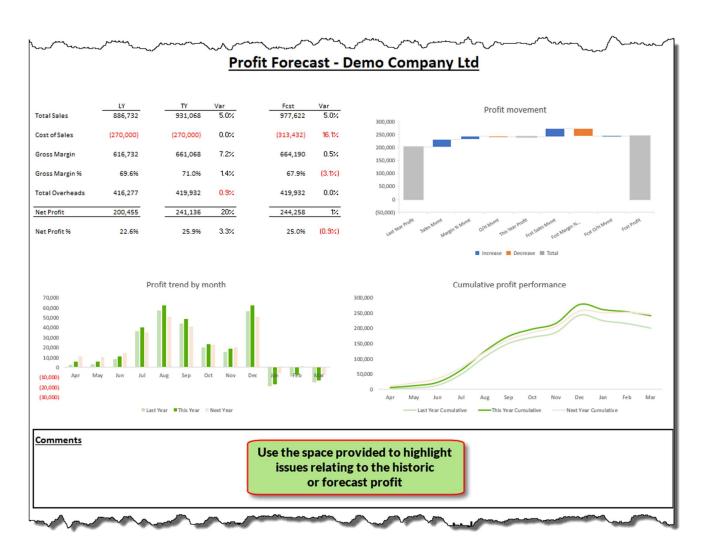


Figure 4 - Step 11: Forecast Report - Executive Summary + P&L

1.4. Forecast Report - Sales Forecast

Your Sales Forecast is summarised in four sections:

Sales Trend by Month: The graph compares your most recent year's trading with your prior year and the forecast for your next year's sales by month.

Cumulative Sales Performance: The graph shows your cumulative sales performance for the most recent year's trading with the prior year and your forecast for the next twelve months sales.

Sales Trend by Customer: Your top five customers / sales channels, (Sales Nominals), are shown graphically comparing sales by customer in the most recent year with your prior year and your forecast for next year's sales.

Top Ten Customers / Sales Channel: Sales are shown in tabular form, detailing each of the top ten customers/sales channels, with a sub-total for sales to all other customers/sales channels. Sales for your most recent year, prior year and your forecast for next year's sales are shown in absolute terms and as a percentage of the total for each of the three years.

Comments: The comments section below the Sales Forecast should be used to note the key assumptions that make up your Sales Forecast.



Figure 5 - Tab 11: Forecast Report - Sales Forecast

1.5. Forecast Report - Margin Forecast

Your Margin Forecast is summarised in four sections:

Margin Trend by Month: The graph compares the margin you achieved in the most recent year's trading with your prior year and the forecast for your next year's margin by month.

Cumulative Margin Performance: The graph shows the cumulative margin performance in absolute terms for the most recent year's trading with your prior year and your forecast for the next twelve months margin.

Margin Percentage Trend by Month: The graph shows the margin you achieved for the most recent year's trading and compares it with the prior year and the margin forecast for each of the next twelve months.

Cumulative Margin Percentage Performance: The graph compares your cumulative margin percentage performance for your most recent year's trading with your prior year and your forecast for the next twelve months margin.

Comments: The comments section below the Margin Forecast should be used to note the key assumptions that make up the Margin Forecast.

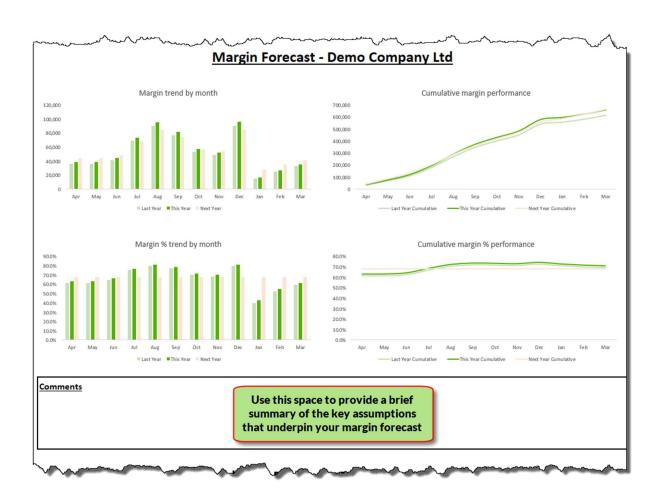


Figure 6 - Step 11: Forecast Report - Margin Forecast

Page: 10 of 23

1.6. Forecast Report - Overheads Forecast

Your Overheads Forecast is summarised in three sections:

Overheads Summary: Your total overheads for the most recent year, the prior year and your forecast for next year are detailed in tabular form highlighting the variance in each with a graphical illustration of your top 10 overhead spend items.

Overheads Trend by Month: The graph shows your overheads for each month for your most recent year's trading and compares it with your prior year and the overheads forecast for each of the next twelve months.

Cumulative Overheads Performance: The graph shows the cumulative overheads performance in absolute terms for the most recent year's trading with your prior year and your forecast for the next twelve months forecast overheads.

Comments: The comments section below the Overheads Forecast should be used to note the key assumptions that make up your Overheads Forecast.

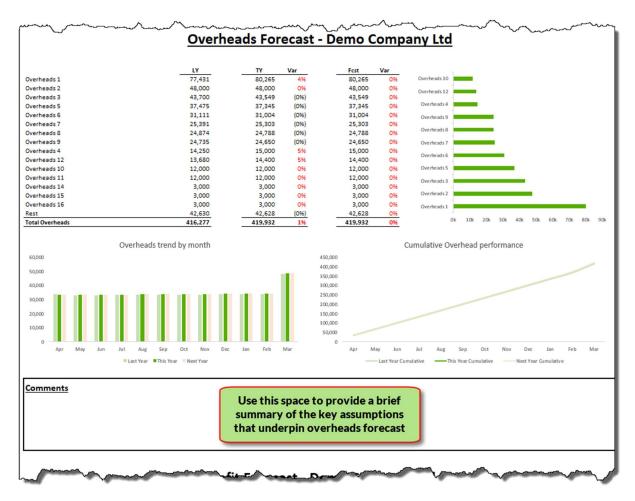


Figure 7 - Step 11: Forecast Report - Overheads Forecast

1.7. Forecast Report - Profit Forecast

The Profit Forecast is summarised in four sections:

Profit and Loss Summary: To present all relevant information on the same page your profit and loss data is summarised next to...

Profit Movement: The waterfall graph shows your profit movement over the 3 years, starting with last year's profit, showing the impact of sales, margin percentage movement, overhead movement to highlight the overall profit for next year and the key factors that drive the movement.

Profit Trend by Month: The graph shows the profit generated in each month for the most recent year's trading and compares it with your prior year and the profit forecast for each of your next twelve months.

Cumulative Profit Performance: The graph shows the cumulative profit performance in absolute terms for the most recent year's trading with your prior year and forecast for the next twelve months.

Comments: The comments section below the Profit Forecast should be used to note the key issues or observations that support your Profit Forecast.

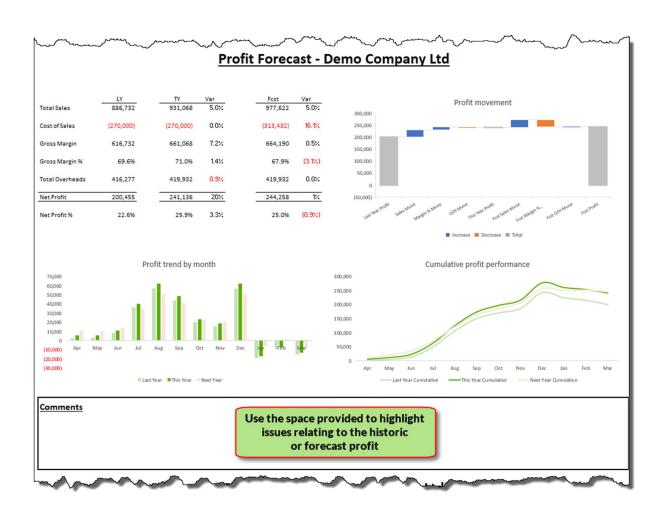


Figure 8 - Step 11: Forecast Report - Profit and Loss Forecast

Page: 12 of 23

1.8. Forecast Report - Detailed P&L

The detailed profit and loss forecast figures for your next twelve months is provided as follows.

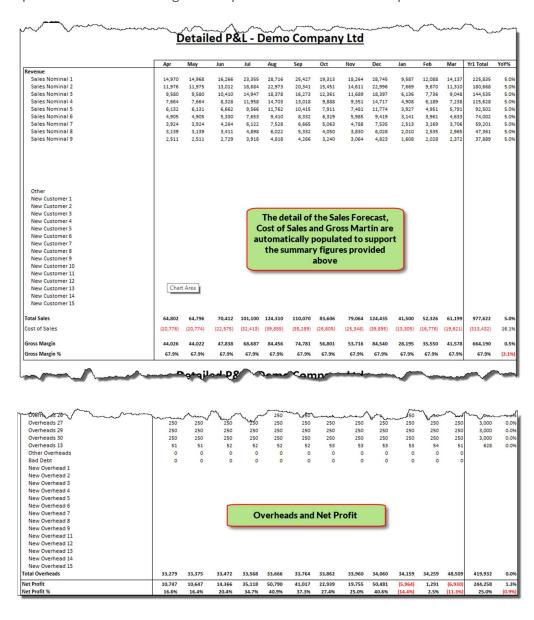


Figure 9 - Step 11: Forecast Report - Detailed P&L

2. Generate the Forecast Report (Step 11)

When all commentary has been entered simply scroll to the top of the tab and click on the Create Forecast Report PDF button in the header of the sheet.



Figure 10 - Step 11: Click the Button to Generate the Forecast Report PDF

2.1. Forecast Report - Title Page

Having clicked the Create Forecast Report PDF button, the Universal Forecast and Funding Proposal Model will automatically generate and open the final PDF file as illustrated below.

The title page simply includes the company name and the company logo as shown in the example below.



Figure 11 - Step 11: Forecast Report PDF - Title Page

Page: 14 of 23

2.2. Forecast Report - Profit Forecast - 5 Year Summary

The Five-Year Profit Forecast Summary presents the following information and is detailed as shown below.

- 1. Profit and Loss Summary detailing the last two years and the next five years.
- 2. A graphical overview of Sales, Margin, Overheads, and net profit for the last two and next five years.
- 3. A Profit Sensitivity Analysis showing the impact of variation in Margin and / or Sales volume.
- 4. The year five Earnings before Interest, Taxation, Depreciation and Amortisation, (EBITDA).
- 5. EBITDA movement in the period and an estimation on the business valuation*.
- * Note: Valuing a business is a complex issue that depends on many issues, the movement in the valuation provided in this report is a simple multiple of the movement in EBITDA in the period.

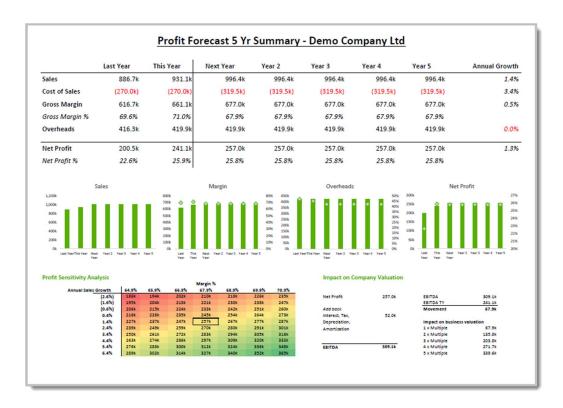


Figure 12 - Step 11: Forecast Report PDF - Profit Forecast Five Year Summary

2.3. Forecast Report - Profit Forecast - (Next 12 Months)

Your Profit and Loss Forecast for the previous two years and the next 12 months are detailed as shown below.

The Profit and Loss Forecast page is presented in two sections:

- 1. The Executive Summary.
- 2. The Key P&L Summary for Last Year, This Year and Next Year*.
- * The Executive Summary is not automatically generated.

This the text that makes up the Executive Summary, (if used), is entered as detailed above.

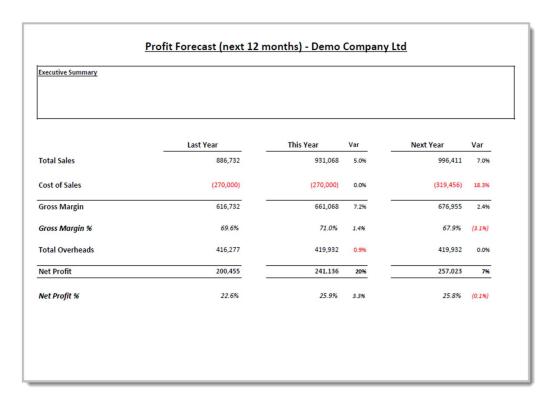


Figure 13 - Step 11: Forecast Report PDF - Profit Forecast (12 Months)

2.4. Forecast Report - Sales Forecast

The Sales Forecast for the next 12 months is presented and detailed as shown below.

The Sales Forecast is presented in 5 sections:

- 1. Sales Trend by Month, (Last Year vs. This Year vs. Next Year).
- 2. Sales Trend by Customer or by Sales Channel, (Sales Nominal).

- 3. Cumulative Sales Performance, (Last Year vs. This Year vs. Next Year).
- 4. Sales by Customer / Sales Channel in tabular form, (Last Year vs. This Year vs. Next Year).
- 5. Sales Forecast Comments*
- * The Comments are not automatically generated, the narrative entered as described above populates this section of the Forecast Report.

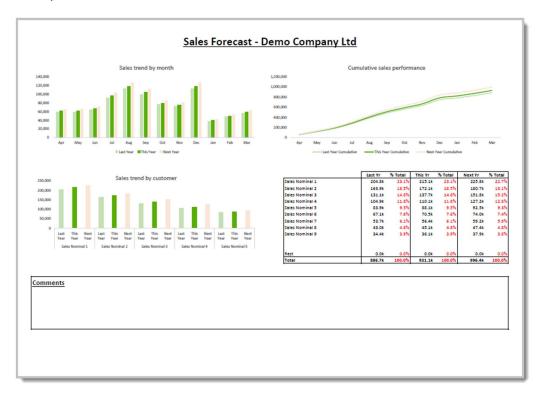


Figure 14 - Step 11: Forecast Report PDF - Sales Forecast

2.5. Forecast Report PDF - Margin Forecast

The Margin Forecast for the next 12 months is presented and detailed as shown below.

The Margin Forecast is presented in 5 sections:

- 1. Margin Trend by Month, (Last Year vs. This Year vs. Next Year).
- 2. Margin % Trend by Month.
- 3. Cumulative Margin Performance, (Last Year vs. This Year vs. Next Year).
- 4. Cumulative Margin % Performance, (Last Year vs. This Year vs. Next Year).
- 5. Margin Forecast Comments*

Page: 17 of 23

^{*} The Comments are not automatically generated, the narrative entered as described above populates this section of the Forecast Report.

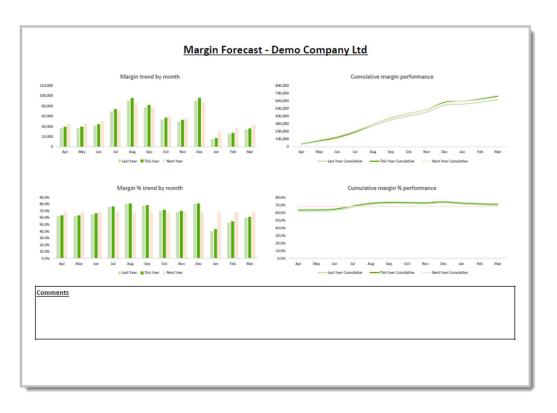


Figure 15 - Step 11: Forecast Report PDF - Margin Forecast

2.6. Forecast Report PDF - Overheads Forecast

The Overheads Forecast for the next 12 months is presented and detailed as shown below.

The Overheads Forecast is presented in 5 sections:

- 1. Overheads Breakdown (Last Year vs. This Year vs. Next Year).
- 2. Overheads Trend by Month.
- 3. Cumulative Overheads, (Last Year vs. This Year vs. Next Year).
- 4. Overheads Forecast Comments*
- * The Comments are not automatically generated, the narrative entered as described above populates this section of the Forecast Report.

Page: 18 of 23

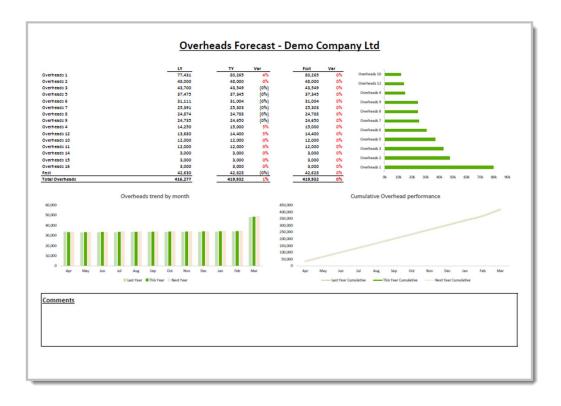


Figure 16 - Step 11: Forecast Report PDF - Overheads Forecast

2.7. Forecast Report PDF - Profit Forecast

The Profit Forecast for the next 12 months is presented and detailed as shown below.

The Profit Forecast is presented in 5 sections:

- 1. Net Profit / Profit and Loss detail (Last Year vs. This Year vs. Next Year).
- 2. Profit breakdown showing the movement from Last Year to Next Year's forecast Profit.
- 3. Profit Trend by month, (Last Year vs. This Year vs. Next Year).
- 4. Cumulative Profit Performance, (Last Year vs. This Year vs. Next Year).
- Profit Forecast Comments*
- * The Comments are not automatically generated, the narrative entered as described above populates this section of the Forecast Report.

Page: 19 of 23

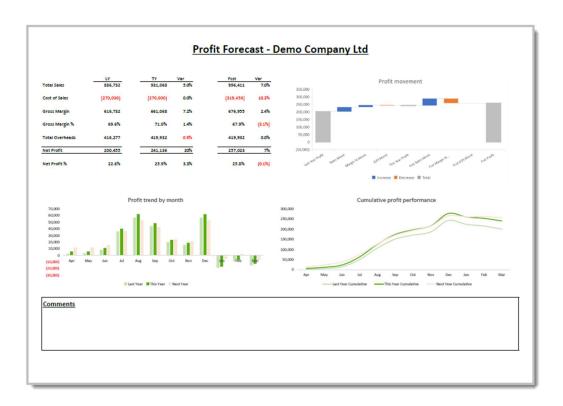


Figure 17 - Step 11: Forecast Report PDF - Profit Forecast

2.8. Forecast Report PDF - Detailed P&L

The detail of the sales broken down by month:

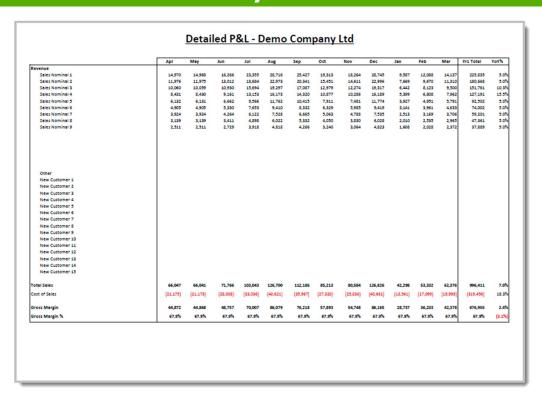


Figure 18 - Step 11: Forecast Report PDF - Detailed P & L

2.9. Forecast Report PDF - Detailed P&L

The detail of the sales broken down by month:

Apr	6.299 4.000 3.544 3.096 2.237 2.071 2.023 2.017 0 1.000 1.000 220 220 220 220 220 220 220 220 220	Jun 6,619 4,000 3,382 3,072 2,550 0 1,000 1,000 250 250 250 250 250 250 250 250 250	Jul 6,639 4,000 1,600 1,600 1,007 2,043 2,092 2,048 0 1,200 1,000 1,000 230 230 230 230 230 230 230 230 230	Aug 6,628 4,000 3,618 3,102 2,576 6 2,102 2,005 0 1,200 0 1,200 0 250 0	Sep 6,578 4,000 3,696 3,115 2,599 2,113 2,070 1,000 1,000 1,000 250 0 250 250 250 250 250 250 250 25	6,698 4,000 3,654 3,134 2,601 2,123 2,080 2,065 0 1,000 1,000 230 230 230 250 250 250 250 250 250 250 250 250 25	8,719 4,000 1,672 3,149 2,613 2,134 2,090 2,079 0 1,200 1,000 250 250 250 250 250 250 250 250 250	6,739 4,000 3,691 3,165 2,628 2,144 2,101 2,089 0 1,000 1,000 250 250 250 250 250 250 250 250 250	6,729 4,000 3,709 3,181 2,641 2,155 2,111 2,100 0 1,200 1,000 250 250 250 250 250 250 250 250 250	6,779 4,000 3,728 3,157 2,654 2,152 2,110 0,1200 1,000 250 250 250 250 250 250 250 250 250	Mar 6,800 4,000 3,349 3,043 2,526 2,020 1,000 1,000 1,000 250 250 250 250 250 250 250 250 250	Total 80.265 42,000 41,549 37,345 43,500 22,300 24,788 24,650 12,000 12,000 12,000 3,000	0.0% 0.0% 0.0% 0.0% 0.0% 0.0% 0.0% 0.0%
Overheads 1 6.779 Overheads 2 1, 4000 Overheads 3 3,346 Overheads 3 1,346 Overheads 6 2,333 Overheads 6 2,333 Overheads 7 2,061 Overheads 8 2,039 Overheads 9 2,007 Overheads 9 2,007 Overheads 1 1,000 Overheads 1 1,000 Overheads 1 1,000 Overheads 1 2,007 Overheads 1 1,000 Overheads 1 2,007 Overheads 1 1,000 Overheads 1 2,007 Overheads 1 2,007 Overheads 1 2,007 Overheads 1 2,007 Overheads 2 2,007 Overheads 2 3,007 Overheads 3 3,007 Overheads 4 5,007 Overheads 6 5 Overheads 6 5 Overheads 6 5 Overheads 6 5 Over Overheads 6	4,000 3,544 3,036 2,337 2,071 2,025 2,017 0 1,200 1,200 250 250 250 250 250 250 250 250 250	4,000 8,582 8,072 2,550 2,081 1,000 1,000 1,000 250 250 250 250 250 250 250 250 250	4,000 3,007 2,963 2,049 2,049 2,038 0 1,000 1,000 250 250 250 250 250 250 250	4,000 3,618 3,102 2,576 2,109 2,048 0,1200 1,000 1,000 250 250 250 250 250 250 250	4,000 3,696 3,118 2,399 2,113 2,070 2,058 0 1,200 1,000 250 250 250 250 250 250 250 250 250	4,000 3,634 3,134 2,601 2,123 2,068 0 1,200 1,000 1,000 230 230 230 230 230 250 250 250 250 250 250 250 250 250 25	4,000 3,672 3,149 2,613 2,194 2,090 0 1,200 1,000 1,000 250 250 250 250 250 250 250	4,000 3,691 3,165 2,628 2,144 2,101 2,089 0 1,200 1,000 1,000 230 230 230 230 230 230 230	4,000 3,709 3,181 2,641 2,155 2,111 2,100 0 1,200 1,000 250 250 250 250 250 250 250	4,000 3,728 3,197 2,654 2,122 2,110 0 1,200 1,000 250 250 250 250 250 250 250 250 250	4,000 3,549 3,043 2,526 2,020 2,009 13,000 1,200 1,000 250 250 250 250 250 250 250 250 250	48,000 43,349 37,345 31,004 22,388 24,550 15,000 1,000 3,000	0.0% 0.0% 0.0% 0.0% 0.0% 0.0% 0.0% 0.0%
Overfreed 2 4,000 Overfreed 3 3,346 Overfreed 3 3,346 Overfreed 3 3,346 Overfreed 3 3,346 Overfreed 3 2,243 Overfreed 3 2,243 Overfreed 3 2,243 Overfreed 3 3,243 Overfreed 3 1,243 Overfreed 4 1,243 Overfreed 5 1 New Overfreed 6	4,000 3,544 3,036 2,337 2,071 2,025 2,017 0 1,200 1,200 250 250 250 250 250 250 250 250 250	4,000 8,582 8,072 2,550 2,081 1,000 1,000 1,000 250 250 250 250 250 250 250 250 250	4,000 3,007 2,963 2,049 2,049 2,038 0 1,000 1,000 250 250 250 250 250 250 250	4,000 3,618 3,102 2,576 2,109 2,048 0,1200 1,000 1,000 250 250 250 250 250 250 250	4,000 3,696 3,118 2,399 2,113 2,070 2,058 0 1,200 1,000 250 250 250 250 250 250 250 250 250	4,000 3,634 3,134 2,601 2,123 2,068 0 1,200 1,000 1,000 230 230 230 230 230 250 250 250 250 250 250 250 250 250 25	4,000 3,672 3,149 2,613 2,194 2,090 0 1,200 1,000 1,000 250 250 250 250 250 250 250	4,000 3,691 3,165 2,628 2,144 2,101 2,089 0 1,200 1,000 1,000 230 230 230 230 230 230 230	4,000 3,709 3,181 2,641 2,155 2,111 2,100 0 1,200 1,000 250 250 250 250 250 250 250	4,000 3,728 3,197 2,654 2,122 2,110 0 1,200 1,000 250 250 250 250 250 250 250 250 250	4,000 3,549 3,043 2,526 2,020 2,009 13,000 1,200 1,000 250 250 250 250 250 250 250 250 250	48,000 43,349 37,345 31,004 22,388 24,550 15,000 1,000 3,000	0.0% 0.0% 0.0% 0.0% 0.0% 0.0% 0.0% 0.0%
Overfreed: 3 Overfreed: 5 Overfreed: 6 Overfreed: 6 Overfreed: 7 Overfreed: 7 Overfreed: 7 Overfreed: 8 Overfreed: 9 Overfreed: 9 Overfreed: 9 Overfreed: 9 Overfreed: 9 Overfreed: 1 Overfreed: 2 Overfreed: 2 Overfreed: 2 Overfreed: 2 Overfreed: 2 Overfreed: 3 Overfreed: 4 Overfreed: 4 Overfreed: 5 Overfreed: 5 Overfreed: 5 Overfreed: 6 Overf	3,544 3,005 2,537 2,071 2,023 2,017 0 1,200 1,200 1,000 250 250 250 250 250 250 250 250 250	8.582 3,072 2,550 2,081 2,089 2,027 0 1,000 1,000 250 250 250 250 250 250 250 250 250	3,600 3,087 2,563 2,092 2,049 2,038 0 1,000 1,000 230 230 230 230 230 230 230 230 230	3,618 3,102 2,576 2,102 2,009 2,048 0 1,200 1,000 250 250 250 250 250 250 250 250 250	3,636 3,118 2,589 2,113 2,075 0 1,200 1,000 1,000 250 250 250 250 250 250 250 250 250	3,654 3,134 2,601 2,123 2,080 2,085 0 1,200 1,000 250 250 250 250 250 250 250 250 250	3,672 3,149 2,613 2,134 2,090 0,1200 1,000 250 250 250 250 250 250 250 250 250	3,691 3,162 2,628 2,144 2,101 2,009 1,000 250 250 250 250 250 250 250 250 250	3,709 3,181 2,641 2,155 2,111 2,100 0 1,200 1,000 250 250 250 250 250 250 250 250 250	3,728 3,157 2,654 2,166 2,122 2,110 0 1,200 1,000 250 250 250 250 250 250 250 250 250	3,349 3,043 2,556 2,062 2,009 15,000 1,000 1,000 250 250 250 250 250 250 250 250 250	43,549 37,345 31,004 23,303 24,788 24,650 11,000 12,000 1,000 3,00	0.0% 0.0% 0.0% 0.0% 0.0% 0.0% 0.0% 0.0%
Overheads 6 2,323 Overheads 7 2,061 Overheads 8 2,069 Overheads 9 2,069 Overheads 9 2,067 Overheads 4 0 0 Overheads 12 1,200 Overheads 12 1,200 Overheads 12 1,200 Overheads 13 1,200 Overheads 14 220 Overheads 14 220 Overheads 15 220 Overheads 15 220 Overheads 16 220 Overheads 17 220 Overheads 18 220 Overheads 18 220 Overheads 18 220 Overheads 18 220 Overheads 20 220 Overheads 20 220 Overheads 20 220 Overheads 20 220 Overheads 21 220 Overheads 22 220 Overheads 23 220 Overheads 24 220 Overheads 25 220 Overheads 26 220 Overheads 27 220 Overheads 27 220 Overheads 28 220 Overheads 29 220 Overheads 20 220 Overheads 3 31 Overheads 20 220 Overheads 3 31 Overheads 3 31 Overheads 4 New Overhead 6	2,597 2,071 2,025 2,017 0 1,000 1,000 250 250 250 250 250 250 250 250 250	2,550 2,081 2,089 2,027 0 1,200 1,000 250 250 250 250 250 250 250 250 250	2,563 2,092 2,048 0 1,200 1,000 1,000 230 230 230 230 230 230 230 230 230	2,576 2,102 2,039 2,048 0 1,200 1,000 250 250 250 250 250 250 250 250 250	2,589 2,113 2,070 2,058 0 1,200 1,000 1,000 250 250 250 250 250 250 250 250 250	2,601 2,123 2,085 0 1,200 1,000 250 250 250 250 250 250 250 250 250	2,615 2,134 2,099 0 1,200 1,000 250 250 250 250 250 250 250 250 250	2,628 2,144 2,101 2,089 0 1,200 1,000 250 250 250 250 250 250 250 250 250	2,641 2,155 2,111 2,100 0 1,200 1,000 1,000 250 250 250 250 250 250 250 250 250	2,654 2,166 2,122 2,110 0 1,200 1,000 250 250 250 250 250 250 250 250 250	2,526 2,062 2,020 15,000 1,200 1,000 250 250 250 250 250 250 250 250 250	31,004 23,303 24,788 24,650 15,000 12,000 12,000 3,000	0.0% 0.0% 0.0% 0.0% 0.0% 0.0% 0.0% 0.0%
Overfreed: 7 Overfreed: 8 Overfreed: 8 Overfreed: 9 Overfreed: 9 Overfreed: 4 Overfreed: 1 Overfreed: 2 Overfreed: 3 Overfreed: 2 Overfreed: 3 Overfreed: 4 New Overfreed: 4 New Overfreed: 6 New	2,071 2,025 2,017 0 1,200 1,000 250 250 250 250 250 250 250 250 250	2,081 2,089 2,027 0 1,200 1,000 250 250 250 250 250 250 250 250 250	2,092 2,049 2,048 0 1,200 1,000 250 250 250 250 250 250 250 250 250	2,102 2,039 2,048 0 1,200 1,000 250 250 250 250 250 250 250 250 250	2,113 2,070 2,075 0 1,200 1,000 250 250 250 250 250 250 250 250 250	2,123 2,080 2,088 0 1,200 1,000 1,000 250 250 250 250 250 250 250 250 250	2.134 2.090 2.079 0 1.200 1.000 250 250 250 250 250 250 250 250 250	2,144 2,101 2,089 0 1,200 1,000 1,000 230 230 230 230 230 230 230 230 230	2,155 2,111 2,100 0 1,200 1,000 250 250 250 250 250 250 250 250 250	2,166 2,122 2,110 0 1,200 1,000 250 250 250 250 250 250 250 250 250	2,062 2,020 2,009 15,000 1,000 1,000 250 250 250 250 250 250 250 250 250	25,303 24,788 24,550 15,000 14,400 12,000 3,00 3,000 3,000 3,000 3,000 3,000 3,000 3,000 3	0.0% 0.0% 0.0% 0.0% 0.0% 0.0% 0.0% 0.0%
Overfreed: 8 2,055 Overfreed: 9 2,007 Overfreed: 4 0 Overfreed: 12 1,200 Overfreed: 12 1,200 Overfreed: 13 1,000 Overfreed: 13 1,000 Overfreed: 14 220 Overfreed: 15 220 Overf	2,029 2,017 0 1,200 1,000 250 250 250 250 250 250 250 250 250	2,039 2,027 0 1,200 1,000 1,000 250 250 250 250 250 250 250 250 250	2,049 2,038 0 1,200 1,000 250 250 250 250 250 250 250 250 250	2,059 2,048 0 1,200 1,000 1,000 250 250 250 250 250 250 250 250 250	2,070 2,058 0 1,200 1,000 1,000 250 250 250 250 250 250 250 250 250	2,080 2,068 0 1,200 1,000 1,000 250 250 250 250 250 250 250 250 250	2,090 2,079 0 1,200 1,000 250 250 250 250 250 250 250 250 250	2,101 2,009 0 1,200 1,000 250 250 250 250 250 250 250 250 250	2,111 2,100 0 1,200 1,000 250 250 250 250 250 250 250 250 250	2,122 2,110 0 1,200 1,000 250 250 250 250 250 250 250 250 250	2,020 2,009 15,000 1,000 1,000 250 250 250 250 250 250 250 250 250	24,788 24,530 13,000 14,400 12,000 3,000	0.0% 0.0% 0.0% 0.0% 0.0% 0.0% 0.0% 0.0%
Overheads 9 Overheads 14 Overheads 12 Overheads 13 Overheads 15 Overheads 16 Overheads 16 Overheads 17 Overheads 16 Overheads 17 Overheads 16 Overheads 17 Overheads 16 Overheads 17 Overheads 17 Overheads 17 Overheads 17 Overheads 18 Overheads 17 Overheads 18 Overheads 19 Overheads 19 Overheads 19 Overheads 19 Overheads 19 Overheads 19 New Overheads 1	2,017 0 1,200 1,000 250 250 250 250 250 250 250 250 250	2,027 0 1,200 1,000 1,000 250 250 250 250 250 250 250 250 250	2,038 0 1,200 1,000 1,000 230 230 230 230 230 230 230	2,048 0 1,200 1,000 250 250 250 250 250 250 250 250 250	2,058 0 1,200 1,000 250 250 250 250 250 250 250 250 250	2,068 0 1,200 1,000 1,000 250 250 250 250 250 250 250 250 250	2,079 0 1,200 1,000 1,000 250 250 250 250 250 250 250 250 250	2,089 0 1,200 1,000 250 250 250 250 250 250 250 250 250	2,100 0 1,200 1,000 250 250 250 250 250 250 250 250 250	2,110 0 1,200 1,000 1,000 250 250 250 250 250 250 250 250 250	2,009 15,000 1,200 1,000 200 250 250 250 250 250 250 250 250	24,650 15,000 14,400 12,000 3,000 3,000 3,000 3,000 3,000 3,000 3,000 3,000 3,000 3,000 3,000 3,000 3,000 3,000	0.0% 0.0% 0.0% 0.0% 0.0% 0.0% 0.0% 0.0%
Overheeds 1 0 0 0 0 0 0 0 0 0 0 0 0 0 0 0 0 0 0	0 1,200 1,000 250 250 250 250 250 250 250 250 250	0 1,200 1,000 1,000 250 250 250 250 250 250 250 250 250	0 1,200 1,000 230 230 230 230 230 230 230 230 230	0 1,200 1,000 200 250 250 250 250 250 250 250 250	0 1,200 1,000 250 250 250 250 250 250 250 250 250	0 1,200 1,000 1,000 250 250 250 250 250 250 250 250 250	0 1,200 1,000 250 250 250 250 250 250 250 250 250	0 1,200 1,000 1,000 250 250 250 250 250 250 250 250 250	0 1,200 1,000 1,000 250 250 250 250 250 250 250 250 250	0 1,200 1,000 1,000 250 250 250 250 250 250 250 250 250	15,000 1,200 1,000 1,000 250 250 250 250 250 250 250 250 250	15,000 14,400 12,000 3,000 3,000 3,000 3,000 3,000 3,000 3,000 3,000 3,000 3,000 3,000 3,000 3,000	0.0% 0.0% 0.0% 0.0% 0.0% 0.0% 0.0% 0.0%
Overheads 12 1,200 Overheads 15 1,000 Overheads 16 1,000 Overheads 15 1,000 Overheads 15 250 Overheads 15 25	1,200 1,000 1,000 250 250 250 250 250 250 250 250 250	1,200 1,000 1,000 250 250 250 250 250 250 250 250 250	1,200 1,000 1,000 230 230 230 230 230 230 230 230 230	1,200 1,000 1,000 250 250 250 250 250 250 250 250 250	1,200 1,000 1,000 250 250 250 250 250 250 250 250 250	1,200 1,000 1,000 250 250 250 250 250 250 250 250 250	1,200 1,000 1,000 250 250 250 250 250 250 250 250 250	1,200 1,000 1,000 250 250 250 250 250 250 250 250 250	1,200 1,000 1,000 250 250 250 250 250 250 250 250 250	1,200 1,000 1,000 250 250 250 250 250 250 250 250 250	1,200 1,000 1,000 250 250 250 250 250 250 250 250 250	14,400 12,000 12,000 3,000 3,000 3,000 3,000 3,000 3,000 3,000 3,000 3,000 3,000 3,000	0.0% 0.0% 0.0% 0.0% 0.0% 0.0% 0.0% 0.0%
Overheads 10 Overheads 11 Overheads 11 Overheads 14 Doverheads 15 Overheads 15 Overheads 15 Overheads 16 Overheads 17 Overheads 17 Overheads 18 Doverheads 19 Overheads 19 Overheads 18 Doverheads 19 Overheads 18 Doverheads 19 Overheads 5 Overheads 6	1,000 1,000 250 250 250 250 250 250 250 250 250	1,000 1,000 230 230 230 230 230 230 230 230 230	1,000 1,000 230 230 230 230 230 230 230 230 230	1,000 1,000 250 250 250 250 250 250 250 250 250	1,000 1,000 250 250 250 250 250 250 250 250 250	1,000 1,000 250 250 250 250 250 250 250 250 250	1,000 1,000 250 250 250 250 250 250 250 250 250	1,000 1,000 250 250 250 250 250 250 250 250 250	1,000 1,000 250 250 250 250 250 250 250 250 250	1,000 1,000 250 250 250 250 250 250 250 250 250	1,000 1,000 250 250 250 250 250 250 250 250 250	12,000 12,000 3,000 3,000 3,000 3,000 3,000 3,000 3,000 3,000 3,000 3,000 3,000	0.0% 0.0% 0.0% 0.0% 0.0% 0.0% 0.0% 0.0%
Overfreed: 11 1,000 Overfreed: 12 320 Overfreed: 15 320 Overfreed: 12 320 Overfreed: 13 320 Overfreed: 10 320 Overfreed:	250 250 250 250 250 250 250 250 250 250	1,000 250 250 250 250 250 250 250 250 250	1,000 230 230 230 230 230 230 230 230 230	1,000 250 250 250 250 250 250 250 250 250	1,000 250 250 250 250 250 250 250 250 250	1,000 250 250 250 250 250 250 250 250 250	1,000 250 250 250 250 250 250 250 250 250	1,000 250 250 250 250 250 250 250 250 250	1,000 250 250 250 250 250 250 250 250 250	1,000 250 250 250 250 250 250 250 250 250	1,000 250 250 250 250 250 250 250 250 250	12,000 3,000 3,000 3,000 3,000 3,000 3,000 3,000 3,000 3,000 3,000 3,000	0.0% 0.0% 0.0% 0.0% 0.0% 0.0% 0.0% 0.0%
Overheads 14 350 Overheads 15 320 Overheads 15 320 Overheads 15 320 Overheads 17 320 Overheads 17 320 Overheads 18 320 Overheads 19 320 Overheads 19 320 Overheads 19 320 Overheads 22 320 Overheads 24 320 Overheads 24 320 Overheads 25 320 Overheads 25 320 Overheads 25 320 Overheads 26 320 Overheads 27 320 Overheads 27 320 Overheads 28 320 Overheads 29 320 Overheads 29 320 Overheads 29 Overheads 20 Overheads 20 Overheads 20 Overheads 3 30 Overheads 30 Overhe	250 250 250 250 250 250 250 250 250 250	250 250 250 250 250 250 250 250 250 250	250 250 250 250 250 250 250 250 250 250	250 250 250 250 250 250 250 250 250 250	250 250 250 250 250 250 250 250 250 250	250 250 250 250 250 250 250 250 250 250	250 250 250 250 250 250 250 250 250 250	250 250 250 250 250 250 250 250 250 250	250 250 250 250 250 250 250 250 250 250	250 250 250 250 250 250 250 250 250 250	250 250 250 250 250 250 250 250 250 250	3,000 3,000 3,000 3,000 3,000 3,000 3,000 3,000 3,000 3,000	0.0% 0.0% 0.0% 0.0% 0.0% 0.0% 0.0% 0.0%
Overheads 15 Overheads 16 Overheads 17 Overheads 17 Overheads 18 Overheads 18 Overheads 20 Overheads 20 Overheads 23 Overheads 23 Overheads 24 200 Overheads 24 200 Overheads 25 Overheads 25 Overheads 26 Overheads 27 Overheads 27 Overheads 28 Overheads 39 Overheads 39 Overheads 39 Overheads 39 Overheads 39 Overheads 30 Overheads 4 New Overhead 4 New Overhead 4 New Overhead 4 New Overhead 6	250 250 250 250 250 250 250 250 250 250	250 250 250 250 250 250 250 250 250 250	250 250 250 250 250 250 250 250 250 250	250 250 250 250 250 250 250 250 250 250	250 250 250 250 250 250 250 250 250 250	250 250 250 250 250 250 250 250 250 250	250 250 250 250 250 250 250 250 250 250	250 250 250 250 250 250 250 250 250 250	250 250 250 250 250 250 250 250 250 250	250 250 250 250 250 250 250 250 250 250	250 250 250 250 250 250 250 250 250 250	3,000 3,000 3,000 3,000 3,000 3,000 3,000 3,000 3,000 3,000	0.0% 0.0% 0.0% 0.0% 0.0% 0.0% 0.0% 0.0%
Overheads 16 Overheads 17 Overheads 18 100 Overheads 19 100 Overheads 10 New Overhead 1 New Overhead 1 New Overhead 4 New Overhead 4 New Overhead 6	250 250 250 250 250 250 250 250 250 250	250 250 250 250 250 250 250 250 250 250	250 250 250 250 250 250 250 250 250 250	250 250 250 250 250 250 250 250 250 250	250 250 250 250 250 250 250 250 250 250	250 250 250 250 250 250 250 250 250 250	250 250 250 250 250 250 250 250 250 250	250 250 250 250 250 250 250 250 250 250	250 250 250 250 250 250 250 250 250	250 250 250 250 250 250 250 250 250	250 250 250 250 250 250 250 250 250 250	3,000 3,000 3,000 3,000 3,000 3,000 3,000 3,000 3,000	0.0% 0.0% 0.0% 0.0% 0.0% 0.0% 0.0%
Overheads 17 Overheads 18 Overheads 18 Overheads 20 Overheads 20 Overheads 23 Overheads 23 Overheads 24 Overheads 24 Overheads 24 Overheads 25 Overheads 25 Overheads 26 Overheads 27 Overheads 36 Overheads 37 Overheads 38 Overheads 39 Overheads 39 Overheads 39 Overheads 39 Overheads 39 Overheads 30 Overheads 30 Overheads 30 Overheads 30 New Overheads 4 New Overheads 6	250 250 250 250 250 250 250 250 250 250	250 250 250 250 250 250 250 250 250 250	250 250 250 250 250 250 250 250 250 250	250 250 250 250 250 250 250 250 250 250	250 250 250 250 250 250 250 250 250 250	250 250 250 250 250 250 250 250 250 250	250 250 250 250 250 250 250 250 250	250 250 250 250 250 250 250 250 250	250 250 250 250 250 250 250 250 250	250 250 250 250 250 250 250 250	250 250 250 250 250 250 250 250	3,000 3,000 3,000 3,000 3,000 3,000 3,000 3,000	0.0% 0.0% 0.0% 0.0% 0.0% 0.0% 0.0%
Overheads 18 250 Overheads 19 250 Overheads 29 250 Overheads 22 250 Overheads 24 250 Overheads 24 250 Overheads 24 250 Overheads 25 250 Overheads 25 250 Overheads 26 250 Overheads 27 250 Overheads 27 250 Overheads 27 250 Overheads 28 250 Overheads 29 250 Overheads 29 250 Overheads 20 250 Overheads 20 250 Overheads 3 350 Overheads 3 350 New Overhead 4 New Overhead 4 New Overhead 5 New Overhead 6	250 250 250 250 250 250 250 250 250 250	250 250 250 250 250 250 250 250 250 250	250 250 250 250 250 250 250 250 250 250	250 250 250 250 250 250 250 250 250 250	250 250 250 250 250 250 250 250 250 250	250 250 250 250 250 250 250 250 250 250	250 250 250 250 250 250 250 250	250 250 250 250 250 250 250 250	250 250 250 250 250 250 250	250 250 250 250 250 250 250	250 250 250 250 250 250 250	3,000 3,000 3,000 3,000 3,000 3,000 3,000	0.0% 0.0% 0.0% 0.0% 0.0% 0.0%
Overheeds 19 250 Overheeds 20 250 Overheeds 22 250 Overheeds 23 250 Overheeds 24 250 Overheeds 24 250 Overheeds 25 250 Overheeds 25 250 Overheeds 27 250 Overheeds 27 250 Overheeds 27 250 Overheeds 28 250 Overheeds 29 250 Overheeds 29 250 Overheeds 29 250 Overheeds 29 250 Overheeds 20 250 Overheeds 20 250 Overheeds 20 250 Overheeds 20 250 New O	250 250 250 250 250 250 250 250 250 250	250 250 250 250 250 250 250 250 250 250	250 250 250 250 250 250 250 250 250 250	250 250 250 250 250 250 250 250 250 250	250 250 250 250 250 250 250 250 250	250 250 250 250 250 250 250 250 250	250 250 250 250 250 250 250	250 250 250 250 250 250	250 250 250 250 250 250	250 250 250 250 250 250	250 250 250 250 250 250	3,000 3,000 3,000 3,000 3,000 3,000	0.0% 0.0% 0.0% 0.0% 0.0%
Overheads 20 350 000 000 000 000 000 000 000 000 00	250 250 250 250 250 250 250 250 250 250	250 250 250 250 250 250 250 250 250 250	250 250 250 250 250 250 250 250	250 250 250 250 250 250 250 250 250	250 250 250 250 250 250 250 250	250 250 250 250 250 250 250 250	250 250 250 250 250 250	250 250 250 250 250	250 250 250 250 250	250 250 250 250 250	250 250 250 250 250	3,000 3,000 3,000 3,000 3,000	0.0% 0.0% 0.0% 0.0% 0.0%
Overheads 12 350 Overheads 23 350 Overheads 24 250 Overheads 25 250 Overheads 25 250 Overheads 27 250 Overheads 27 250 Overheads 27 250 Overheads 28 250 Overheads 29 250 Overheads 29 250 Overheads 39 250 Overheads 39 250 Overheads 20 250 New Overheads 20 2	250 250 250 250 250 250 250 250 250	250 250 250 250 250 250 250 250	250 250 250 250 250 250 250	250 250 250 250 250 250 250	250 250 250 250 250 250	250 250 250 250 250 250	250 250 250 250 250	250 250 250 250	250 250 250 250	250 250 250 250	250 250 250 250	3,000 3,000 3,000 3,000	0.0% 0.0% 0.0% 0.0%
Overheads 23 250 Overheads 24 250 Overheads 25 250 Overheads 25 250 Overheads 27 250 Overheads 27 250 Overheads 28 250 Overheads 29 250 Overheads 30 250 Overheads 30 250 Overheads 30 250 New Overheads 4 50 New Overhead 4 50 New Overhead 4 50 New Overhead 5 50 New Overhead 6 50 New Overhead 7 50 New Overhead 6 50 New Overhead 8 50 New	250 250 250 250 250 250 250 250	250 250 250 250 250 250 250 250	250 250 250 250 250 250	250 250 250 250 250 250	250 250 250 250 250	250 250 250 250 250	250 250 250 250	250 250 250	250 250 250	250 250 250	250 250 250	3,000 3,000 3,000	0.0%
Overheed 1 25 25 25 25 25 25 25 25 25 25 25 25 25	250 250 250 250 250 250	250 250 250 250 250 250 250	250 250 250 250 250	250 250 250 250 250	250 250 250 250	250 250 250 250	250 250 250	250 250	250 250	250 250	250 250	3,000	0.0%
Overheads 25 250 Overheads 25 250 Overheads 27 250 Overheads 29 250 Overheads 39 250 Overheads 30 250 Overheads 30 250 Overheads 30 250 New Overheads 4 250 New Overhead 4 250 New Overhead 4 250 New Overhead 5 3 250 New Overhead 6 250 New Overhead 6 3 250 New Overhead 7 250 New Overhead 7 250 New Overhead 6 250 New Overhead 7 250 New Overhead 7 250 New Overhead 8 250 New O	250 250 250 250 250	250 250 250 250 250	250 250 250 250	250 250 250 250	250 250 250	250 250 250	250 250	250	250	250	250	3,000	0.0%
Ownheads 26 25 25 25 25 25 25 25 25 25 25 25 25 25	250 250 250 250	250 250 250 250	250 250 250	250 250 250	250 250	250 250	250						
Overheeds 27 250 Overheeds 19 351 Other Overheeds 0 0 New Overheed 1 New Overheed 2 New Overheed 2 New Overheed 4 New Overheed 4 New Overheed 6 New Overheed 7 New Overheed 8	250 250 250	250 250 250	250 250	250 250	250	250		250	250		250		
Owntheads 39 250 Overheads 30 250 Overheads 30 250 Overheads 3 31 Other Overheads 0 0 New Overhead 1 New Overhead 1 New Overhead 2 New Overhead 4 New Overhead 4 New Overhead 6 New Overhead 8	250 250	250 250	250	250									
Overheads 10 200 Overheads 13 31 Other Overheads 0 0 New Overhead 1 0 New Overhead 2 New Overhead 2 New Overhead 3 New Overhead 4 New Overhead 4 New Overhead 6 New Overhead 6 New Overhead 6 New Overhead 6 New Overhead 7 New Overhead 6 New Overhead 7 New Overhead 8	250	250			250		250	250	250	250	250	3,000	0.0%
Ownheeds 13 31 31 31 32 32 33 34 34 34 34 34 34 34 34 34 34 34 34					250	250	250	250	250	250	250	3,000	0.0%
Other Overheads 0 8as Debt 0 New Overhead 1 New Overhead 2 New Overhead 3 New Overhead 4 New Overhead 4 New Overhead 5 New Overhead 6 New Overhead 8		52	52	52	52	230	53	53	230	34	250	628	0.0%
Bed Debt New Orwined 1 New Orwined 2 New Orwined 3 New Orwined 4 New Orwined 4 New Orwined 5 New Orwined 6 New Orwined 6 New Orwined 6 New Orwined 8	51	0	0	0	0	0	0	0	0	0	51	628	0.0%
New Overhead 1 New Overhead 2 New Overhead 2 New Overhead 3 New Overhead 4 New Overhead 5 New Overhead 6 New Overhead 6 New Overhead 6 New Overhead 7 New Overhead 8	0	0	0	0	0	0	0	0	0	0	0		
New Overhead 3 New Overhead 3 New Overhead 4 New Overhead 5 New Overhead 5 New Overhead 6 New Overhead 6 New Overhead 7 New Overhead 8						0		•					
New Overhead 3 New Overhead 4 New Overhead 5 New Overhead 6 New Overhead 7 New Overhead 8													
New Overhead 4 New Overhead 5 New Overhead 6 New Overhead 7 New Overhead 7 New Overhead 8													- 1
New Overhead 5 New Overhead 6 New Overhead 7 New Overhead 8													- 1
New Overhead 6 New Overhead 7 New Overhead 8													- 1
New Overhead 8													- 1
													- 1
													- 1
New Overhead 9													- 1
New Overhead 11													- 1
New Overhead 12													- 1
New Overhead 13													- 1
New Overhead 14													- 1
New Overhead 15													- 1
Total Overheads 33,279			33 568	33,666	33.764	33,862	33,960	34,060	34,159	34,259	48,509	419,932	0.0%
Net Profit 11,593	33,375	33,472				33,002	33,960				(6,131)		

Figure 19 - Step 11: Forecast Report PDF - P&L Detail Page 2

Page: 21 of 23

Page: 22 of 23

3. List of Figures

Figure 121 - Step 11: Forecast Rep	oort	5
	e Logon on the Forecast Report PDF	
Figure 123 – Step 11: Forecast Re	port - Profit and Loss Forecast	7
Figure 124 – Step 11: Forecast Re	port - Executive Summary + P&L	8
Figure 125 – Tab 11: Forecast Rep	oort - Sales Forecast	9
Figure 126 - Step 11: Forecast Re	port - Margin Forecast	. 10
Figure 127 – Step 11: Forecast Re	port - Overheads Forecast	. 11
Figure 128 – Step 11: Forecast Re	port - Profit and Loss Forecast	. 12
Figure 129 – Step 11: Forecast Re	port - Detailed P&L	. 13
Figure 130 – Step 11: Click the Bu	tton to Generate the Forecast Report PDF	. 14
Figure 131 - Step 11: Forecast Rep	oort PDF – Title Page	. 14
Figure 132 - Step 11: Forecast Rep	oort PDF – Profit Forecast Five Year Summary	. 15
Figure 133 - Step 11: Forecast Rep	oort PDF - Profit Forecast (12 Months)	. 16
Figure 134 – Step 11: Forecast Re	port PDF - Sales Forecast	. 17
Figure 135 – Step 11: Forecast Re	port PDF – Margin Forecast	. 18
Figure 136 – Step 11: Forecast Re	port PDF – Overheads Forecast	. 19
Figure 137 – Step 11: Forecast Re	port PDF – Profit Forecast	. 20
Figure 138 – Step 11: Forecast Re	port PDF – Detailed P & L	. 21
Figure 139 - Step 11: Forecast Rep	oort PDF - P&L Detail Page 2	. 21